
# Our 10 Favorite Subway Tile Layouts




Ι

STACK BOND



by. Ann Sacks




 $\mathbf{2}$ 

VERTICAL STACK BOND



by. Fireclay Tile



3


RUNNING BOND



by. Ann Sacks

### **Designer Tip:**

For more modern spaces, try Stack Bond and Vertical Stack Bond patterns.




4

Crosshatch



by. Claybrook



5

4X4 SQUARE TILE



by. Entrance

### **Designer Tip:**

For a more vintage aesthetic, try  $4 \times 4$  Square and Offset patterns.



# Our 10 Favorite Subway Tile Layouts

#### **Designer Tip:**

Shower niches are a great place for contrasting mosaic tiles.



Offset



by. Centered by Design



DIAGONAL OFFSET



by. Home Designing

## **Designer Tip:**

Don't forget to choose your grout color! Decide if you want grout to match or contrast with your tile selection.





TRADITIONAL HERRINGBONE




by. Erin Hanrahan



DIAGONAL HERRINGBONE



by. Centered by Design



STRAIGHT HERRINGBONE



by. Bedrosians Tile & Stone